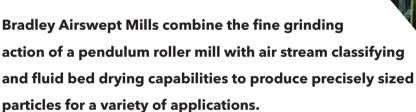



AIRSWEPT PENDULUM MILL SYSTEM

GRIND, CLASSIFY & DRY IN ONE OPERATION

WITH A TRADITION AND COMMITMENT FOR OVER 130 YEARS, BRADLEY PULVERIZER PRODUCES RELIABLE, LOW MAINTENANCE, ENERGY-EFFICIENT GRINDING AND CLASSIFYING SOLUTIONS.

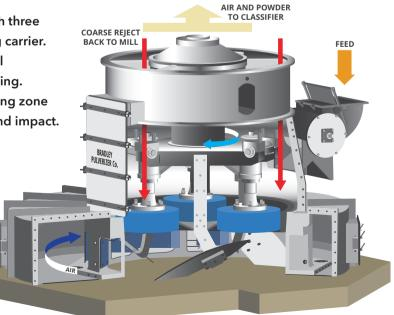




PRINCIPLE OF OPERATION

Our flagship pendulum roller mills are equipped with three pendulum roll assemblies suspended from a rotating carrier. As the carrier rotates, centrifugal force causes the roll assemblies to swing outward against the stationary ring. Plows direct material from the mill floor to the grinding zone where it is ground using a combination of attrition and impact.

A continuous air stream carries pulverised material from the grinding zone up to a separator. Product sized material is collected while overized particles are rejected and recycled for further grinding. The conveying air stream can also be heated to fluidise and dry material being ground.



AIRSWEPT PENDULUM MILL SYSTEM

GRIND, CLASSIFY & DRY IN ONE OPERATION

PERFORMANCE FEATURES

- ☐ UNIQUE OVER-DRIVEN DESIGN MEANS LOW INVESTMENT
- ☐ GROUND LEVEL ACCESS TO WEAR PARTS AND LOW FEED
- □ LESS VIBRATION AND NOISE REDUCING MAINTENANCE COSTS
- ☐ SIMPLE SOLID BLOCK FOUNDATION
- ☐ GEARBOX OIL DOES NOT NEED COOLING
- ☐ FLUID BED DRYING SAVES 25% ON FUEL COSTS
- ☐ BELT DRIVE ALLOWS OPTIMUM SPEED SELECTION
- □ NEGATIVE PRESSURE AIR SYSTEM ENSURES DUSTLESS OPERATION

OVER-DRIVEN DESIGN

All Bradley Mills, including our largest mills, are driven by an overhead integral gearbox which offers several advantages over competitor mills.

THE UNIQUE OVER-DRIVEN DESIGN OF THE BRADLEY PULVERIZER AIR SWEPT MILL IS MORE EFFICIENT THAN OTHER MILLS RESULTING IN:

- Lower per ton operating cost
- Lower maintenance costs
- Lower installation costs
- Superior power-to-weight ratio

	BRADLEY MILL DESIGN	PERFORMANCE ADVANTAGES	COST SAVINGS			
GEARBOX /						
TYPE	INTEGRAL					
LOCATION	ABOVE THE MILL	30% EXTRA LIVE MASS RESULTS IN LESS VIBRATION	LESS MAINTENANCE			
GEARS	SPIRAL BEVEL GEARS	10% MORE EFFICIENT WITH NO WASTE HEAT	NO OIL COOLER REQUIRED, LESS POWER USAGE			
DRIVE /						
TYPE	V-BELT	ABSORBS MORE SHOCK	LESS MAINTENANCE			
		NO INVERTER REQUIRED	NO POWER LOSS			
		MAXIMUM OUTPUT OF POWER & SPEED	LOWER COST PER TON			
		SAFETY				
GRINDING ZONE						
LOCATION	GROUND LEVEL	NO PLATFORMS REQUIRED, LESS NOISE	REDUCED CONSTRUCTION MATERIAL COSTS			
FOUNDATION /						
TYPE	SIMPLE BLOCK CONCRETE	LESS CONCRETE	REDUCED CAPITAL COSTS			
FEED INLET						
LOCATION	LOW-LEVEL FEEDER	LOW INTAKE SYSTEM & SHORTER BELT	LESS POWER REQUIRED			
	LOW-LEVEL HOPPER & CONVEYOR		REDUCED CAPITAL COSTS			

RECYCLED vs. SINGLE PASS AIR SYSTEM

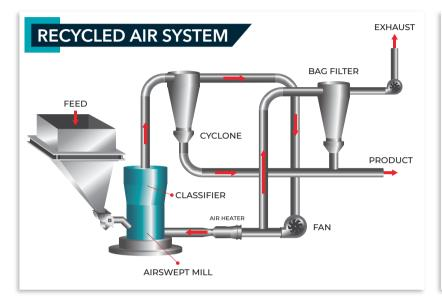
Bradley Air Swept Mill systems grind, classify, and dry material simultaneously utilizing continuous airflow to maintain material movement through the system.

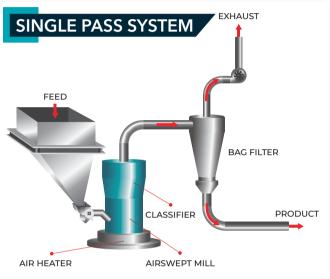
RECYCLED AIR SYSTEM

The conveying air stream is recycled, with only a minimum amount being exhausted through the dust collector system, which is designed to remove the excess air and water vapor. This allows the system to operate under constant negative pressure, ensuring dust-free operation.

■ SINGLE PASS SYSTEM

Air is drawn into the mill base, travels through the classifier, bag filter and fan and is then vented out to atmosphere.





CLASSIFICATION



DYNAMIC CLASSIFIERS

Dynamic classifiers allow instant adjustment to provide wide flexibility of operation. They produce cleaner top size cuts for finer grinding applications. The Bradley VBC classifier can produce extremely fine powders direct from the mill.



STATIC CLASSIFIERS

Static classifiers design is rugged and simple, without rotating parts and power consumption. The inverted cone type is used for coarse grinding, while the double cone type for fine.



AIRSWEPT PENDULUM MILL SYSTEM

CONTINUOUS HEAVY TONNAGE PRODUCTION

CAPACITY

AVAILABLE IN A RANGE OF SIZES TO MEET YOUR APPLICATION REQUIREMENTS. **BRADLEY AIRSWEPT MILL SYSTEMS CAN ACHIEVE:**

- Outputs of 1 to 150 tons per hour
- Product fineness from 50% passing 150 microns to 99.9% passing 30 microns
- Final products with less than 0.1% moisture from high moisture feeds containing up to 15%

CAPACITY OF A GIVEN MILL SIZE IS DEPENDENT ON A VARIETY OF FACTORS, INCLUDING:

- Material being ground
- Fineness of the finished product
- Amount of moisture in the feed to the mill

APPLICATIONS

☐ FERTILISER INDUSTRY	☐ CEMENT INDUSTRY	☐ COAL & COKE GRINDING
☐ LIMESTONE & DOLOMITE QUARRIES	□ PELLET PLANTS	☐ GLASS & CERAMICS
☐ MINING INDUSTRIES	□ OIL INDUSTRY	☐ PAINT MANUFACTURE
☐ DESULPHURISATION PROCESS	☐ MARBLE PROCESSING	☐ MISCELLANEOUS

SPECIFICATIONS

STANDARD MILL SPECIFICATIONS					
MILL SIZE	MILL MOTOR (KW)	FAN MOTOR (KW)	MAXIMUM FEED SIZE (MM)		
BM2	22	30	13		
ВМ3	35	30-35	15		
BM6	55	45-55	20		
BM10	75-90	55-75	25		
BM14	132-160	90-132	30		
BM20	200-315	160-200	40		
BM30	315-400	250-315	50		
BM50	400-500	375-450	60		
BM60	500-750	375-600	80		



FOR OVER **YEARS**

Airswept Mills | Screen Mills | Air Classifiers | Process Units Project & Design | Testing, Development & Consultancy



15 Kennet Rd | Crayford, Kent DA1 4QN